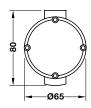
IP65

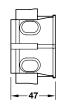
IP30

HAFELE

Wall box, for flush mounting







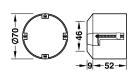
- > Dimensions according to DIN standard
- > Black plastic
- > Order qty: 1 pc



Depth	Cat. No.
47 mm	917.91.029 🚫

Wall box, for cavity wall mounting





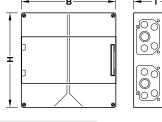
- > 61 mm depth, for Ø 68 mm milled hole
- > For standard combination distances of 71 mm
- > For plate thickness 7-35 mm
- > With retaining edge
- > Dimensions according to DIN standard
- > Orange plastic
- > Order qty: 1 pc

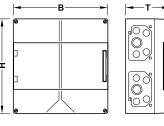
Depth	Cat. No.
61 mm	917.91.012 🚫

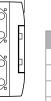
Small distributor box



- > Area of application: For installation of safety transformer, automatic circuit breaker, installation control relay and electronic control unit module
- Version: With top hat rail, IP 65 with door, IP 30 without door
- Grey plastic housing
- Order qty: 1 pc







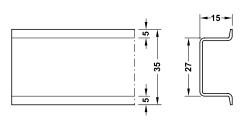


ICH AH 2019, © Häfele U.K. Ltd 2019. Dimensional data not binding. We reserve the right to alter specifications without notice.

Only IP65 versions are suitable for use with WTC 200

Size (B x T x H) Cat. No. Degree of protection - IP65 14 joint units (single row) 300 x 142 x 300 mm 910.51.988 28 joint units (double row) 300 x 142 x 450 mm 910.51.989 Degree of protection - IP30 910.51.986 12 joint units (single row) 305 x 99 x 250 mm 24 joint units (double row) 305 x 99 x 375 mm 910.51.987

Top hat rail



- Standard: In compliance with EN 50 022
- Yellow chromatized steel
- 2000 mm length
- > Order qty: 1 pc

	Cat. No.	
Top hat rail	917.91.024	\bigcirc



Most of the products you will find in this catalogue are available within 24 hours. However, to be able to offer the breadth of range in our collection, a small number of products have a longer lead time that is typically around 14 days. Please call 0800 171 2909 for an accurate delivery date when you see this symbol.