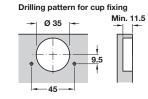
HÄFELE 110° INTEGRATED SOFT CLOSE HINGES

Available with either cam or standard depth adjustment.



- > For standard applications
- > Opening angle 110°, Ø 35 mm cup
- > With integrated soft close
- > Screw fixing cup with click on arm
- > Drilling pattern 45/9.5
- > For door thickness up to 22 mm see table below
- > Full overlay mounting steel cup and hinge arm, half overlay and inset mounting steel cup and zinc alloy arm
- Available with cam (cam enables easy adjustment of depth) or standard depth adjustment screws
- > Order fixing screws separately
- > Order qty: 1 pc



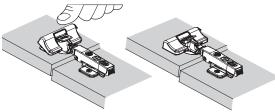
Häfele 110° Integrated soft close

Minimum gap for doors with chamfered edges (r = 1 mm) with factory setting

Door thickness	Distanc	Distance to cup E mm				
mm	3.0	4.0	5.0			
16	0.3	0.3	0.3			
17	0.5	0.5	0.5			
18	0.7	0.7	0.7			
19	1.0	0.9	0.9			
20	1.3	1.2	1.2			
21	1.7	1.6	1.5			
22	2.5	2.1	2.0			
	Minim	um gap	F			

Screw fix hinge

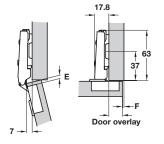
Press down



Adjustable damping force

Turn towards '+' to increase and towards '-' to decrease the damping force

Full overlay mounting, cam adjustment



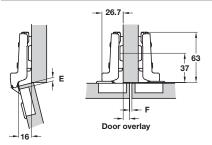
Door ove	erlay mm						
	13	14	15	16	17	18	
				3	4	5	0
	3	4	5				3
Distance to cup E mm			Мо	unting p	ate hei	ght mm	





Туре	Click on
Cat. No.	312.24.550

Half overlay mounting, cam adjustment



Door ove	erlay mm						
	4	5	6	7	8	9	
				3	4	5	0
	3	4	5				3
Distance to cup F mm			Mo	untina n	late hei	aht mm	

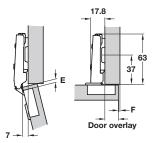


(25)
YEARS /

Туре	Click on
Cat. No.	312.24.551



Full overlay mounting, standard adjustment



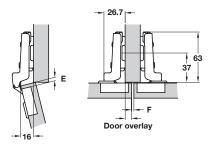
Door ove	erlay mm						
	13	14	15	16	17	18	
				3	4	5	0
	3	4	5				3
Distance to cup E mm				Mo	unting p	late hei	ght mm





Туре	Click on
Cat. No.	312.20.850

Half overlay mounting, standard adjustment



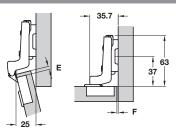
Door over	day nam						
Door over	nay mm						
	4	5	6	7	8	9	
				3	4	5	0
	3	4	5				3
Distance to cup E mm				Мо	unting p	late hei	ght mm





Type	Click on
Cat. No.	312.20.851

Inset mounting, standard adjustment



Door thic	kness m	ım					
	16	17	18	19	20	21	
	3	3	3				2
	4/5	4	4	3	3	3	3
Distance to cup E mm					ap F m	m	

Dimensions given are using a 3 mm mounting plate



Туре

Cat. No.





YOU ALSO NEED:





OPTIONAL ACCESSORIES
Pages 109-121

Mounting plate for Häfele concealed hinges





- > Hospa screw fixing
- > One part plate with ± 2 mm height adjustment via slots
- > Nickel-plated steel
- > Order fixing screws separately
- > Order qty: 1 pc





TCH TECHNOLOGY 2018, © Häfele U.K. Ltd 2018. Dimensional data not binding. We reserve the right to alter specifications without notice

A wider range of mounting plates are shown on pages **28-29**

Height	Click on
0 mm	312.30.540

MOUNTING PLATES FOR HÄFELE CLICK ON HINGES



Häfele click on hinges are shown on pages **16-25**

Click on mounting plate for Häfele concealed hinges





For Hospa screws





With pre-mounted

- > Hospa screw fixing or pre-mounted with euro screw
- > Two part plate with ± 2 mm height adjustment via cam screw
- > Height adjustment indicator
- > Nickel-plated steel
- > Order fixing screws separately for Hospa screw fixing versions
- > Order qty: 1 pc









Information on mounting plate adjustment is shown on page **14-15**

Height	Hospa screws	Euro screws
0 mm	312.33.500	312.33.510
3 mm	312.33.503	312.33.513

Click on mounting plate for Häfele concealed hinges



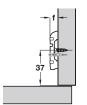


For Hospa screws





With pre-mounted Euro screws



Height F = mounting plate height shown in tables

> Hospa screw fixing or pre-mounted with euro screw

- > One part plate with ± 2 mm height adjustment via slots
- > Nickel-plated steel
- > Order fixing screws separately for Hospa screw fixing versions
- > Order qty: 1 pc







Height	Hospa screws	Euro screws
0 mm	312.30.540	312.30.550
3 mm	312.30.543	312.30.553

Click on mounting plate for Häfele concealed hinges





For Hospa screws





With pre-mounted Euro screws

- > Hospa screw fixing or pre-mounted with euro screw
- > Height adjustment ± 2 mm
- > Zinc
- > Order fixing screws separately for Hospa screw fixing versions
- > Order qty: 1 pc





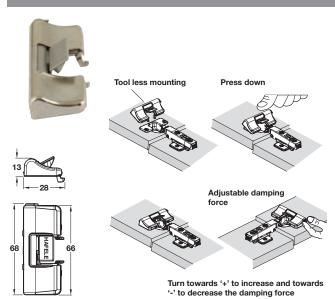


ICH TECHNOLOGY 2018, © Häfele U.K. Ltd 2018. Dime

Height	Hospa screws	Euro screws
18 mm	312.33.520	312.33.530

HÄFELE

Add on soft close



- > For use with 110° click on hinges shown on pages 18-19, and post hinges shown on page 25
- > Order qty: 1 pc





Recommended position of soft close is shown on page **15**

	Cat. No.
Add on soft close	312.07.711

Cover caps for Häfele concealed hinges



- > Only for use with 110°, pie-cut and post hinges, shown on pages 22-25
- > Nickel-plated steel
- > Order qty: 1 pc



	Cat. No.
Cover cap	312.03.660

MOUNTING PLATES FOR HÄFELE REFRIGERATOR HINGES

Keyhole mounting plate for Häfele concealed refrigerator hinge



TCH TECHNOLOGY 2018, © Häfele U.K. Ltd 2018. Dimensional data not binding. We reserve the right to alter specifications without notice.



For Hospa screws





With pre-mounted Euro screws

- > Hospa screw fixing or with pre-mounted Euro screws
- > For use with refrigerator hinge
- > One part plate with ± 2 mm height adjustment via slots
- > Nickel-plated steel
- > Order fixing screws separately for Hospa screw fixing versions
- > Order qty: 1 pc









For use with Häfele refrigerator hinge shown on page **26**

 Height
 Hospa screws
 Pre-mounted

 0 mm
 312.46.510
 312.46.520

 3 mm
 312.46.513
 312.46.523