HÄFELE 165° STANDARD HINGES



- > Opening angle 165°, Ø 35 mm cup
- > Screw fixing cup
- > Click on arm
- > For door thickness up to 24 mm see table below
- > Full overlay mounting steel cup and hinge arm, half overlay mounting steel cup and zinc alloy arm
- > Order fixing screws separately
- > Order qty: 1 pc



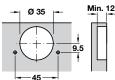
Soft close clip on fitting for sprung hinges shown opposite

Häfele 165° hinge

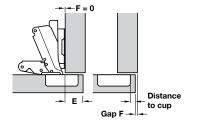
Minimum gap for doors with chamfered edges (r = 1 mm) with factory setting

Door thickness	Distance to cup E mm						
mm	3.0	4.0	5.0	6.0	7.0		
16-23	0.0	0.0	0.0	0.0	0.0		
24	0.0	0.0	0.0	2.6	5.1		
	Minimum gap F						

Drilling pattern for cup fixing



Full overlay mounting



Door	overlay r	nm						
13	14	15	16	17	18	19	20	
			3	4	5	6	7	0
3	4	5	6	7				3
Distance to cup E mm					Mount	ing plate	e height	mm

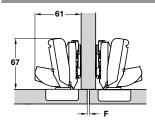






Fixing	Click on
Screw fixing	312.23.550

Half overlay mounting



Drawing show application on 0 mm thick mounting plate

Door overlay mm								
4	5	6	7	8	9	10	11	
			3	4	5	6	7	0
3	3	3	3	3				3
Distance to cup F mm					Moun	ting plate	height	mm





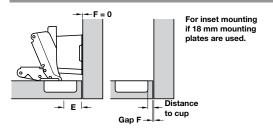


TCH TECHNOLOGY 2018, © Häfele U.K. Ltd 2018. Dimensional data not binding. We

Fixing	Click on
Screw fixing	312.23.755

HAFELE

Inset mounting



Door thickness mm							
16	17	18	19	20	21	22	
3	3	3	3	3	3	3	2
4	4	4	4	4	4	4	1
5	5	5	5	5	5	5	0
Distanc	e to cup	E mm				Gap	Fmm





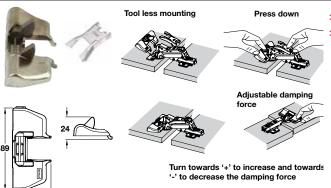




18 mm mounting plate for inset mounting shown on page **28**

Fixing	Click on
Screw fixing	312.23.550

Add on soft close 165°



- > For use with 165° hinge only
- > Order qty: 1 pc





Recommended position of soft close is shown on page **15**

 Opening angle
 Cat. No.

 165°
 312.07.712

YOU ALSO NEED:





OPTIONAL ACCESSORIES
Pages 109-121

Mounting plate for Häfele concealed hinges





TECHNICAL SUPPORT 0800 171 2908

- > Hospa screw fixing
- > One part plate with ± 2 mm height adjustment via slots
- > Nickel-plated steel
- > Order fixing screws separately
- > Order qty: 1 pc





TOH TECHNOLOGY 2018, © Häfele U.K. Ltd 2018. Dimensional data not binding. We reserve the right to alter specifications without notice.

A wider range of mounting plates are shown on pages **28-29**

Height	Click on
0 mm	312.30.540





Section 9

MOUNTING PLATES FOR HÄFELE CLICK ON HINGES



Häfele click on hinges are shown on pages **16-25**

Click on mounting plate for Häfele concealed hinges





For Hospa screws





With pre-mounted

- > Hospa screw fixing or pre-mounted with euro screw
- > Two part plate with ± 2 mm height adjustment via cam screw
- > Height adjustment indicator
- > Nickel-plated steel
- > Order fixing screws separately for Hospa screw fixing versions
- > Order qty: 1 pc









Information on mounting plate adjustment is shown on page **14-15**

Height	Hospa screws	Euro screws
0 mm	312.33.500	312.33.510
3 mm	312.33.503	312.33.513

Click on mounting plate for Häfele concealed hinges



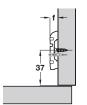


For Hospa screws





With pre-mounted Euro screws



Height F = mounting plate height shown in tables

> Hospa screw fixing or pre-mounted with euro screw

- > One part plate with ± 2 mm height adjustment via slots
- > Nickel-plated steel
- > Order fixing screws separately for Hospa screw fixing versions
- > Order qty: 1 pc







Height	Hospa screws	Euro screws
0 mm	312.30.540	312.30.550
3 mm	312.30.543	312.30.553

Click on mounting plate for Häfele concealed hinges





For Hospa screws





With pre-mounted Euro screws

- > Hospa screw fixing or pre-mounted with euro screw
- > Height adjustment ± 2 mm
- > Zinc
- > Order fixing screws separately for Hospa screw fixing versions
- > Order qty: 1 pc





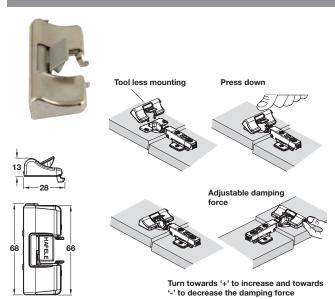


ICH TECHNOLOGY 2018, © Häfele U.K. Ltd 2018. Dime

Height	Hospa screws	Euro screws
18 mm	312.33.520	312.33.530

HÄFELE

Add on soft close



- > For use with 110° click on hinges shown on pages 18-19, and post hinges shown on page 25
- > Order qty: 1 pc





Recommended position of soft close is shown on page **15**

	Cat. No.
Add on soft close	312.07.711

Cover caps for Häfele concealed hinges



- > Only for use with 110°, pie-cut and post hinges, shown on pages 22-25
- > Nickel-plated steel
- > Order qty: 1 pc



	Cat. No.
Cover cap	312.03.660

MOUNTING PLATES FOR HÄFELE REFRIGERATOR HINGES

Keyhole mounting plate for Häfele concealed refrigerator hinge



TCH TECHNOLOGY 2018, © Häfele U.K. Ltd 2018. Dimensional data not binding. We reserve the right to alter specifications without notice.



For Hospa screws





With pre-mounted Euro screws

- > Hospa screw fixing or with pre-mounted Euro screws
- > For use with refrigerator hinge
- > One part plate with ± 2 mm height adjustment via slots
- > Nickel-plated steel
- > Order fixing screws separately for Hospa screw fixing versions
- > Order qty: 1 pc









For use with Häfele refrigerator hinge shown on page **26**

 Height
 Hospa screws
 Pre-mounted

 0 mm
 312.46.510
 312.46.520

 3 mm
 312.46.513
 312.46.523