## SLIDO CLASSIC 40 VF T SLIDING DOOR SYSTEM

Good quality system for pairs of overlaying cabinet doors, ideal for residential and commercial applications including high volume cabinet manufacturers. Easy to assemble and disassemble. High performance soft close fitting included.

- > Slido Classic 40 VF T
- > Can be connected to an electric sliding door drive; e-drive
- > Range: Max. door weight 40 kg For door thickness 16-25 mm
- > Door stopper: Top clip-in door stopper or soft and self closing mechanism, for sliding onto running track
- > Door width: For 2 doors: Min. 520 mm with soft close on both sides. For 3 doors: Min. 350 mm with soft close on one side, min. 820 mm with soft close on both sides
- > Running gear: Top running, 2 rollers


59

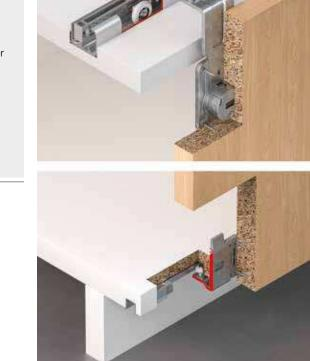
- > Running gear guide by: Ball bearing mounted plastic roller, steel axle
- > Adjustment facility: ± 2 mm on running gear using adjusting wheel

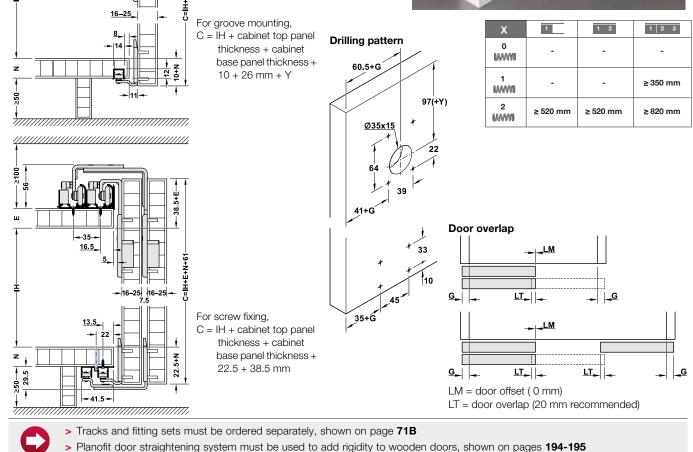
26

F+N+364

> Installation: Guide and running gear for screw fixing to door, track for screw fixing to cabinet from outside, double running track also from inside (optional)







> Electric e-drive set available to order separately, shown on page 71B

Sliding Door Fittings for Furniture: Sliding Cabinet Door

10

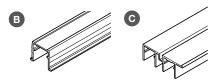
Page Section 10 71A PAGE CREATED



10

## Slido Classic 40 VF T tracks and channels

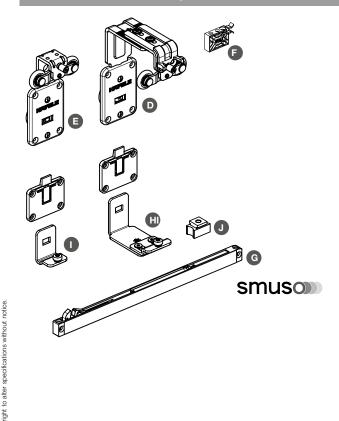






Two top tracks must be mounted in parallel in order to make a double running track

Slido Classic 40 VF T fitting sets, for 2 or 3 doors



- > Order single or double tracks depending on application
- A Single top running track, pre-drilled, for screw fixing or groove mounting to cabinet top panel. Silver coloured anodised aluminium
- B Single bottom guide track, for min. 19 mm panel thickness, for press fitting and glue fixing into 14 mm groove. Silver coloured anodised aluminium
- B Double bottom guide track, with stop strip, for screw fixing to cabinet bottom panel. Silver coloured anodised aluminium
- > Order qty: 1 pc

Length	2.5 m	3.5 m	
A Single top running track	402.31.654	402.31.655	
B Single bottom guide track	402.31.632	402.31.633	
B Double bottom guide track	402.31.842	402.31.843	

- > Fitting sets include:
- D Running gear for outer door, galvanized steel, with friction bearing, with housing for screw fixing into Ø 35 mm hole, black plastic
- E Running gear for inner door, galvanized steel, with friction bearing, with housing for screw fixing into Ø 35 mm hole, black plastic
- F Top clip-in door stopper, with retainer, black plastic
- G Soft and self closing mechanism, or sliding into top track, grey/black plastic
- H Bottom guide for outer door, screw fixing, galvanized steel and black plastic
- I Bottom guide for inner door, screw fixing, galvanized steel and black plastic

both sides

2 pcs

2 pcs

-

4 pcs

2 pcs

2 pcs

4 pcs

J Bottom door stopper, for bottom guide track, black plastic

For 2 doors

without

2 pcs

2 pcs

4 pcs

\_

2 pcs

2 pcs

> Order gty: 1 set

Fitting set

Soft close

D Housing, outer

E Housing, inner

F Clip-in stopper

G Soft close

H Guide, outer

I Guide, inner

Set 40 VF T

For 3 doors

both sides

2 pcs

4 pcs

3 pcs

6 pcs

2 pcs

4 pcs

6 pcs

one side

2 pcs

4 pcs

3 pcs

3 pcs

2 pcs

4 pcs

6 pcs

402.31.028 402.31.029 402.31.030 402.31.032

Sliding Door Fittings for Furniture: Sliding Cabinet Door

## Electric sliding door drive set

eserve the

We not binding.

data

ICH AH 2019, © Häfele U.K. Ltd 2019. Dimensional



- > Electric universal drive for sliding doors, can be retrofitted
- > Extremely quiet opening and closing by tapping the door
- > Bare ended mains cable

J Bottom stopper 4 pcs

> Order qty: 1 set

10	1
YEARS	)

Page

Section 10 71B

Suitable for cabinet width	1600-2400 mm	2400-4000 mm	
For 2 doors - Supplied with 1 e-drive, 2 connecting arms			
Cat. No.	405.15.074	405.15.075	
For 3 doors - Supplied with 1 e-drive, 3 connecting arms			
Cat. No.	405.15.076	405.15.077	

PAGE CREATED 17 07 20

