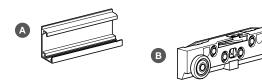
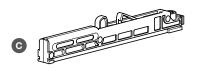
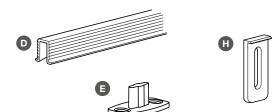


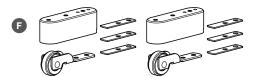
## Slido D-Line43 80M complete fitting set

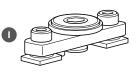












TCH AH 2019, @ Hätele U.K. Ltd 2019. Dimensional data not binding. We reserve the right to after specifications without notice

- strip must be used, shown below
- The bottom rollers need to run on a solid floor, if carpet is present then a running track

## Running track for soft floors



	$\checkmark$
Length	Cat. No.
2200 mm	940.59.802
3600 mm	940.59.803

Most of the products you will find in this Directory are available within 24 hours. However, to be able to offer the breadth of range in our collection, a small number of products have a longer lead time that is typically around 14 days. Please call 0800 171 2909 for an accurate delivery date when you see this symbol.

> Order qty: 1 pc

PAGE AMENDED 23.04.21/3

- > Fitting sets for one door:
- A Rail, 1100 or 1800 mm length, graphite black anodised
- B Top running gear, wall mounted
- C Soft close, plastic housing
- D Guide channel, grey plastic
- E Guide
- F Bottom roller, grey plastic housing

940.59.002 REPLACED BY 940.59.008 940.59.003 REPLACED BY **940.59.009** a acta far 1 daar

> Silver coloured anodised aluminium

- G End caps, 1 pair black, 1 pair silver coloured
- H Distance plates, 3x 1 mm, 3x 2 mm and 3x 3 mm
- I Distance roller
- > Order qty: 1 set

1800 mm	
1 pc	

Fitting sets for 1 door	1100 mm	1800 mm	
A Rail	1 pc	1 pc	
B Top running gear	1 pc	1 pc	
C Soft close	2 pcs	2 pcs	
D Guide channel	1 pc	1 pc	
E Guide	1 pc	1 pc	
F Bottom roller	1 set	1 set	
G End caps	1 set	1 set	
H Distance plates	1 set	1 set	
I Distance roller	2 pcs	2 pcs	
Cat. No.	940.59.008 🚫	940.59.009	

Page

75

Section 9