Box systems

LEGRABOX Standard cabinet Ablum






- Suitable for LEGRABOX pure and LEGRABOX free
- Slim drawer side 12.8 mm
- Straight interior and exterior
- Synchronised feather-light glide
- Steel drawer side and stainless steel
- Tool-free front assembly
- Two-dimensional front setting in the drawer side

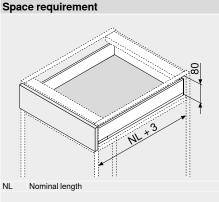
40

- Includes integrated, switchable BLUMOTION S for silent and effortless closing, and can be combined with TIP-ON BLUMOTION or SERVO-DRIVE



Webcode

DQBMJY



Order information

Cabinet profiles left/right					
BLUMOTION S					
Dynamic carrying	Dynamic carrying capacity (kg)				
40					
750.4001	S				
750.4501	S				
750.5001	S				
750.5501	S				
Drawer side set					
n Colour					
TS-M OG-M	INGL				
PS-M SW-M					
770N4002	S				
770N4502	S 770N4502I				
770N5002	S 770N5002I				
550 770N5502S					
Composed of:					
2a 1 x Left/right drawer sides 2b 2 x Customer branding					
2c 2 x Cover caps					
le finin a le ft/nimbt					
• •					
	Motorial		Dort no		
	Material		Part no.		
M OG-M PS-M	Material Steel		Part no. ZB7N000S		
M OG-M PS-M					
M OG-M PS-M -M NI					
M OG-M PS-M -M NI nt fixing bracket		2 x	ZB7N000S		
M OG-M PS-M -M NI nt fixing bracket ing method		2 x 2 x	ZB7N000S Part no.		
M OG-M PS-M -M NI nt fixing bracket ing method ew-on			ZB7N000S Part no. ZF7N7002		
	h Dynamic carrying 40 750.4001 750.5001 750.5501 Drawer side set Colour TS-M OG-M PS-M SW-M 770N4002 770N4002 770N5002 770N5002 0000 000	h Dynamic carrying capacity (kg) 40 750.4001S 750.4501S 750.5001S 750.5501S 750.5501S Drawer side set INGL PS-M OG-M INGL 95.M SW-M 770N4002S 770N4502S 770N4502I 770N5002S 770N5002I rons502S 8 ht drawer sides 1000000000000000000000000000000000000	h Dynamic carrying capacity (kg) 40 750.4001S 750.4501S 750.501S 750.5501S 750.5501S Drawer side set 750.4001S Colour 750.5501S TS-M OG-M INGL PS-M SW-M 770N4002S 770N4502S 770N4502I 770N5002S 770N5002I rons502S 70N5002I caps 5000000000000000000000000000000000000		

3 2a

a Accessories **Chipboard screws** Length (mm) Ø (mm) Part no. 3.5 15 609.1500 3.5 17 609.1700 For front fixing -Fixing screw H Ø (mm) Length (mm) Part no. 4 15 61D.150 For the connection of chipboard back fixings with chipboard back and drawer side with drawer bases In order to achieve optimal assembly, we recommend that you use flat headed screws

Colour		Colour	
TS-M	Terra black matt	SW-M	Silk white matt
OG-M	Orion grey matt	INGL	Stainless steel (Inox) Anti-fingerprint
PS-M	Polar silver matt	NI	Nickel plated

Box systems

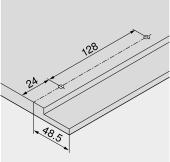


LEGRABOX <

Standard cabinet



<u>Webc</u>ode Drawer – N DQBMJY Planning Drilling distances - front -Installation dimensions - back Space requirement in cabinet Installation dimensions – front – **EXPANDO** front screw-on Ø 10 42 10 min 45.5* 16 ш 45.5* min 38* 3 <u>min 12</u> FΑ 14. 20.5 +1 mm if cabinet profile is installed FA Front overlay +1 mm if cabinet profile is installed +1 mm if cabinet profile is installed before the cabinet is assembled before the cabinet is assembled before the cabinet is assembled Screw position - cabinet profiles Cutting - 16 mm chipboard Cabinet profile 750 - 40 kg Back В Nominal length NL (mm) 39 mm 400-500 LW – 38 mm 550 Base Chipboard back 32 9 64 32 224 37 Α NL - 10 mm KB Cabinet width Steel back LW Internal cabinet width NL - 21 mm NL Nominal length IW – 35 mm ဖ ω Notch dimensions 38 Internal cabinet depth LT min. = nominal length NL + 3 mm Drilling distances - drawer base



Page instructions Assembly, removal and adjustment Overview – LEGRABOX **TIP-ON for LEGRABOX** 219 266 586 CABLOXX Fixing system for thin fronts - EXPANDO T 588 Accessories - steel back 257 Assembly recommendation and limitation of Accessories 257 Short-URL 589 liability - EXPANDO T 261 Cabinet profile fixing positions www.blum.com/a310 Overview - SERVO-DRIVE for LEGRABOX | Overview - assembly devices 595 379 TANDEMBOX More technical details 686 TIP-ON BLUMOTION for LEGRABOX 262