### CLIP top BLUMOTION / CLIP top – hinges

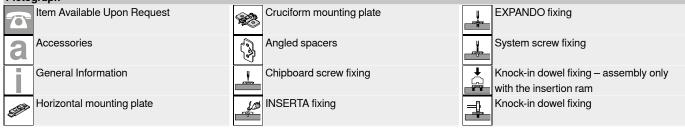
►► Mounting plates



Description	Mate rial	- Adjustment	Height	
►► Mounting plates				
Horizontal cam mounting plate	20/32 Steel	Cam	±2 mm 186	186 187 187
Horizontal cam mounting plate for dual application	20/32 Steel	Cam	±2 mm	187
Horizontal cam mounting plate	22/32 Zinc	Cam	±2 mm 188	188
Horizontal cam mounting plate	20/32 Zinc	Cam	±2 mm	188
INSERTA cruciform mounting plate	37/32 Steel	Cam	±2 mm 18	39
Cruciform cam mounting plate	37/32 Steel	Cam	±2 mm 188	189
Cruciform cam mounting plate for dual application	37/32 Steel	Cam	±2 mm	189
Cruciform mounting plate	37/32 Zinc	Screws (two-part)	±2 mm 189	190
Cruciform mounting plate	37/32 Steel	Elongated hole	±2 mm	190
Cruciform mounting plate	37/32 Steel	Elongated hole	±3 mm 190	190 191
Cruciform mounting plate for dual application	37/32 Steel	Elongated hole	±3 mm	191
Cruciform mounting plate	28/32 Steel	Elongated hole	±3 mm	191
Cruciform mounting plate	37/32 Zinc	Elongated hole	±3 mm	191
►► Angled spacers				
+5° obtuse angled spacer	37/32 Zinc		192	
-5° acute angled spacer	37/32 Zinc		192	



**Hinge systems** 

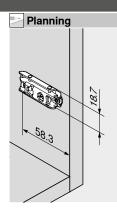


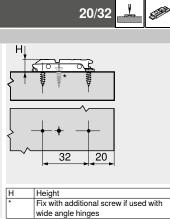
### Horizontal cam mounting plate



Order information			
Spacing (mm)	Height (mm)	Part no.	
0	8.5	175H3100	
3	11.5	175H3130	

- Fixing with chipboard screws
- Ø 3.5 mm
- With cam height adjustment
- ±2 mm - Recommended screw length 17 mm
- Material: steel
- Colour: nickel plated



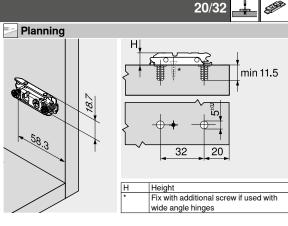


### Horizontal cam mounting plate



Order information		
Spacing (mm)	Height (mm)	Part no.
0	8.5	177H3100E
3	11.5	177H3130E

- Fixing with pre-mounted special screws with split dowels (EXPANDO)
- With cam height adjustment ±2 mm
- Material: steel
- Colour: nickel plated



CLIP top BLUMOTION / CLIP top – hinges Mounting plates



## **blum**

### Horizontal cam mounting plate



Order information			
Spacing (mm)	Height (mm)	Part no.	
0	8.5	<b>☎</b> 177H3100E10	
3	11.5	2 177H3130E10	

- Fixing with pre-mounted special screws with split dowels (EXPANDO)
- With cam height adjustment ±2 mm
- Material: steel
- Colour: nickel plated

Planning		
	187	
, ,		

Height Fix with additional screw if used with wide angle hinges

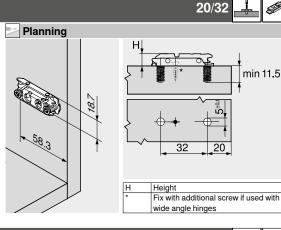
20/32

### Horizontal cam mounting plate



Order information		
Spacing (mm)	Height (mm)	Part no.
0	8.5	175H4100
3	11.5	175H4130

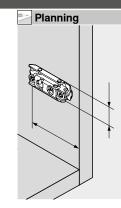
- Assembly using pre-mounted system screws Ø 6 x 12.9 mm (66B.129)
- With cam height adjustment ±2 mm
- Material: steel
- Colour: nickel plated

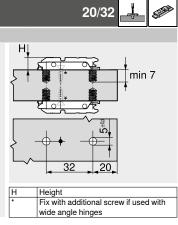


### Horizontal cam mounting plate for dual application

Order information			
Spacing (mm)	Height (mm)	Part no.	
0	8.5	175H410Z	

- Assembly using pre-mounted system screws Ø 6 x 8.9 mm (66B.089)
- With cam height adjustment ±2 mm
- For twin application
- Material: steel
- Colour: nickel plated



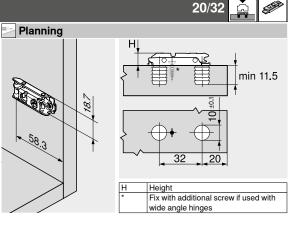


### Horizontal cam mounting plate



Order informati	on	
Spacing (mm)	Height (mm)	Part no.
0	8.5	177H3100
3	11.5	177H3130
<b>a</b> Accessories		
Angle Descri	otion	Part no.
Insertio	n ram	MZM.0053

- Knock-in assembly with prefixed dowels
- Assembly with knock-in insertion ram or knock-in tool with pressure directly on the screw
  With cam height adjustment
- ±2 mm
- Material: steel
- Colour: nickel plated



Catalogue 2016/2017 • KA-120

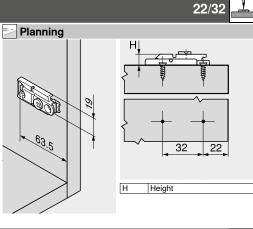
### CLIP top BLUMOTION / CLIP top – hinges ►► Mounting plates



## Horizontal cam mounting plate

Order information			
Spacing (mm)	Height (mm)	Part no.	
0	8.5	175H5400	
3	11.5	175H5430	

- Fixing with chipboard screws Ø 3.5 mm
- With cam height adjustment ±2 mm - Recommended screw length
- 17 mm - Material: zinc
- Colour: nickel plated

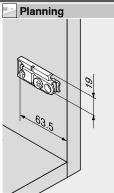


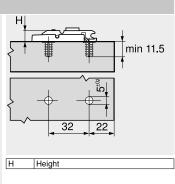
### Horizontal cam mounting plate



Order information		
Spacing (mm)	Height (mm)	Part no.
0	8.5	177H5400E
3	11.5	177H5430E

- Fixing with pre-mounted special screws with split dowels (EXPANDO)
- With cam height adjustment ±2 mm
- Material: zinc
- Colour: nickel plated





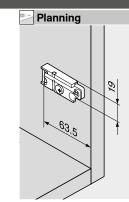
22/32

### Horizontal cam mounting plate



Order information			
Spacing	g (mm)	Height (mm)	Part no.
0		8.5	177H5100
3		11.5	177H5130
a Accessories			
1	Description		Part no.
Insertion		n ram	MZM.0050

- Knock-in assembly with prefixed dowels
- Assembly with insertion ram or knock-in tool only
- With cam height adjustment ±2 mm
- Material: zinc
- Colour: nickel plated



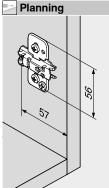
min 11.5 32 20 Н Height

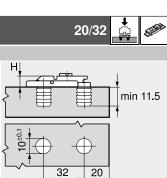
### Cruciform cam mounting plate

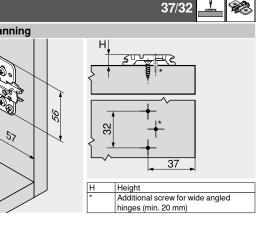


Order information		
Spacing (mm)	Height (mm)	Part no.
0	8.5	173H7100
3	11.5	173H7130

- Fixing with chipboard screws
- Ø 3.5 or Ø 4 mm
- With cam height adjustment
- ±2 mm
- Material: steel
- Colour: nickel plated







37/32

CLIP top BLUMOTION / CLIP top – hinges < Mounting plates <<



## Ablum

# **Hinge systems**

e Co

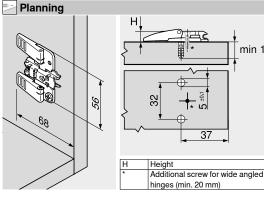
min 11.5

### **INSERTA** cruciform mounting plate



Order information		
Spacing (mm)	Height (mm)	Part no.
0	8.5	174H7100I
3	11.5	174H7130I

- Tool-free assembly
- With "self anchoring" feature
- With cam height adjustment
- ±2 mm
- Material: steel, closing lever, zinc die-cast
- Colour: nickel plated



37/32

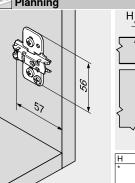
### Cruciform cam mounting plate

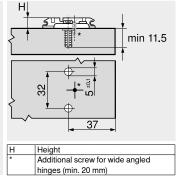


Order information		
Spacing (mm)	Height (mm)	Part no.
0	8.5	174H7100E
3	11.5	174H7130E

- Fixing with pre-mounted special screws with split dowels (EXPANDO)
- With cam height adjustment ±2 mm
- Material: steel
- Colour: nickel plated

Planning



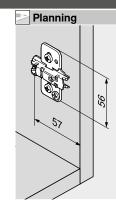


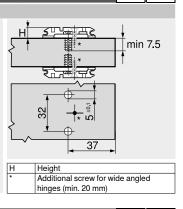
### Cruciform cam mounting plate for dual application



Order information		
Spacing (mm)	Height (mm)	Part no.
0	8.5	174H710ZE
3	11.5	174H713ZE

- Fixing with pre-mounted special screws with split dowels (EXPANDO)
- With cam height adjustment ±2 mm
- For twin application
- Material: steel
- Colour: nickel plated





37/32

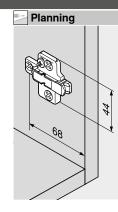
S.

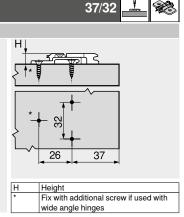
### Cruciform mounting plate



Order information		
Spacing (mm)	Height (mm)	Part no.
0	8.5	175H7100
3	11.5	175H7130
9	17.5	175H7190
18	26.5	175H7190.22

- Fixing with chipboard screws Ø 3.5 or Ø 4 mm
- With height adjustment ±2 mm - Recommended screw length 17 mm
- Material: zinc
- Colour: nickel plated





## CLIP top BLUMOTION / CLIP top – hinges Mounting plates



### Cruciform mounting plate



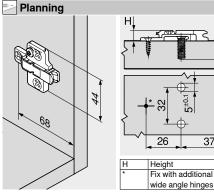
Order information		
Spacing (mm)	Height (mm)	Part no.
0	8.5	175H9100
3	11.5	175H9130
6	14.5	175H9160
9	17.5	175H9190
18	26.5	175H9190.22

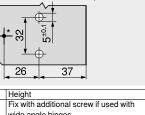
### Cruciform mounting plate



Order information		
Spacing (mm)	Height (mm)	Part no.
0	8.5	173L6100
3	11.5	173L6130

- Fixing with system screws Ø 6 x
- 14.5 mm (661.1450) - With height adjustment ±2 mm
- Material: zinc
- Colour: nickel plated



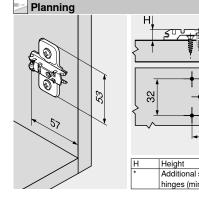


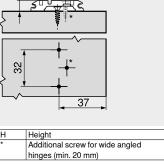
37/32

×Z

min 11.5

37/32 📩 🐲





37/32

### **Cruciform mounting plate**



Order information		
Spacing (mm)	Height (mm)	Part no.
0	8.5	174E6100.01
3	11.5	174E6130.01

- Fixing with pre-mounted special screws with split dowels (EXPANDO)

- Fixing with chipboard screws

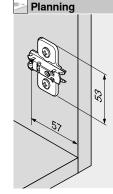
With height adjustment ±3 mmRecommended screw length

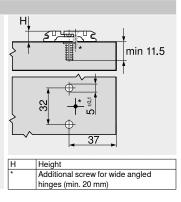
Ø 3.5 or Ø 4 mm

- Colour: nickel plated

17 mm - Material: steel

- With height adjustment ±2 mm
- Material: steel
- Colour: nickel plated



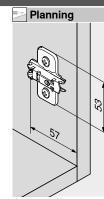


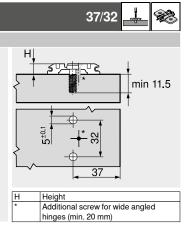
### Cruciform mounting plate



Order information		
Spacing (mm)	Height (mm)	Part no.
0	8.5	173L8100
3	11.5	173L8130

- Fixing with pre-mounted system screws Ø 6 mm
- With height adjustment ±3 mm
- Material: steel
- Colour: nickel plated

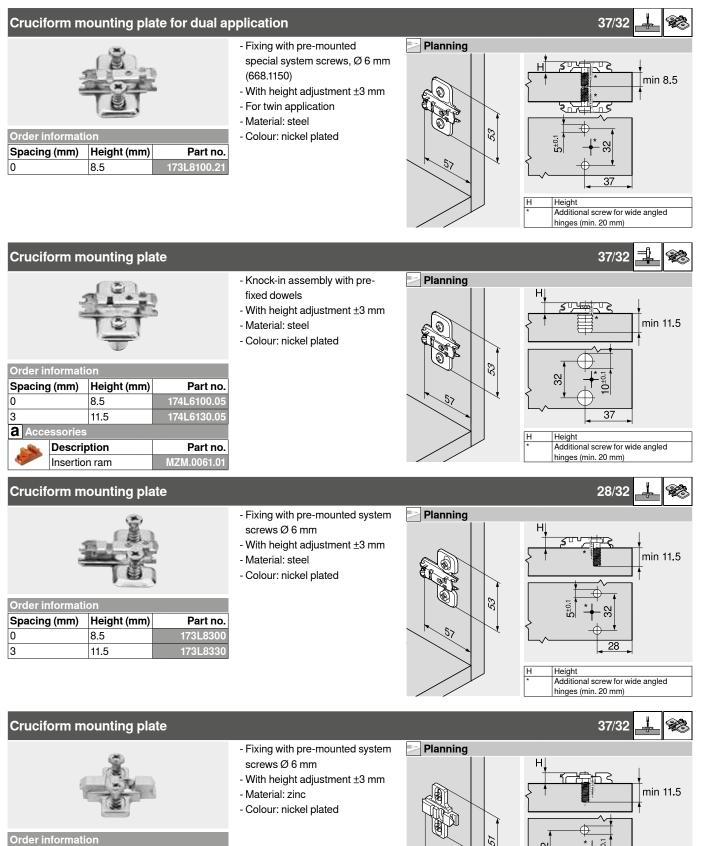




CLIP top BLUMOTION / CLIP top – hinges Mounting plates



Ablum



Order information		
Spacing (mm)	Height (mm)	Part no.
0	8.5	175L8100
3	11.5	175L8130
9	17.5	175L8190
11	19.5	175L8190.21

Catalogue 2016/2017 • KA-120

32

H

37

wide angle hinges

Height Fix with additional screw if used with

56

## CLIP top BLUMOTION / CLIP top – hinges Angled spacers



### +5° obtuse angled spacer

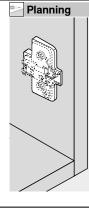
Order information

Spacing (mm)	Part no.
0.8	171A5010
3	171A5040
6	171A5070

- Fixing with chipboard screws  $\emptyset$  3.5 or  $\emptyset$  4 mm
- Material: zinc


()

- Colour: nickel plated
- Suitable for mounting plates: 173H71X0 175H71X0
- 175H91X0



37/32

### -5° acute angled spacer



- Fixing with chipboard screws Ø 3.5 or Ø 4 mm
- Material: zinc
- Colour: nickel plated
- Suitable for mounting plates: 173H71X0 175H71X0 175H91X0

