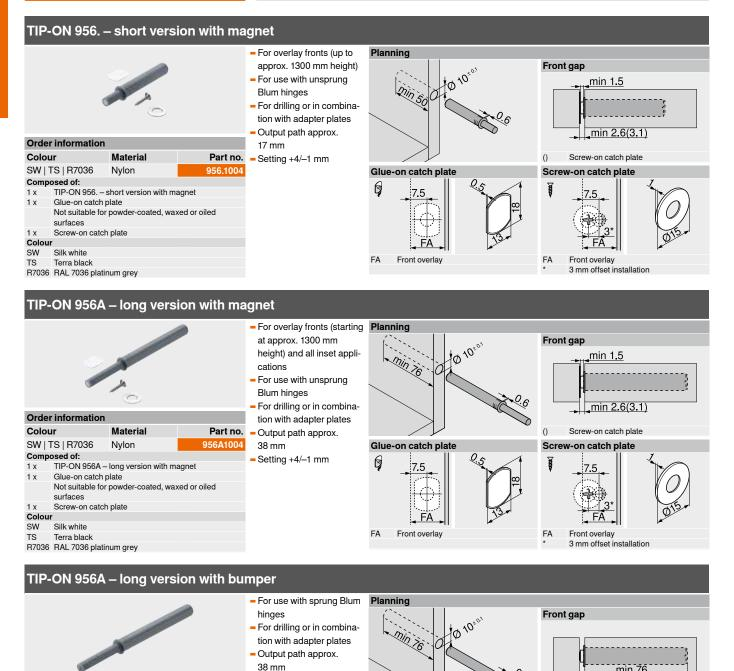
#### **TIP-ON** for doors **FIP-ON 956x**

# **Ablum**



#### Order infor

Colou	ır	Material	Part no.			
SW   1	TS   R7036	Nylon	956A1006			
Compo	osed of:					
1 x	TIP-ON 956A -	long version with bu	Imper			
No cate	ch plate needed	we recommend usi	ng a catch plate for			
very so	ft surfaces)					
Colour	•					
SW	Silk white					
TS	Terra black					
R7036	RAL 7036 platin	um grey				

#### Page instructions

Overview - TIP-ON for doors Accessories - straight adapter plates Accessories - cruciform adapter plates

85	Assembly.	removal and ad	iustment

Short-URL www.blum.com/a230

187

187

Setting +4/-1 mm



#### Assembly

Drilling template for BLUMOTION | TIP-ON Positioning template for catch plate MINIPRESS top with EASYSTICK **MINIPRESS** top

min 76

min 3.2

#### TIP-ON for doors Accessories

**Hinge systems** 



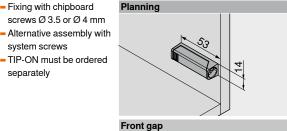
20/17

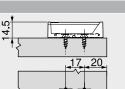
20/32

## Inline adapter plate – short version

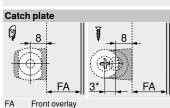


Order information					
Colour		Material	Part no.		
SW   TS   R7036		Nylon	056 1001		
NI-L			956.1201		
SW	Silk white				
TS	Terra black				
R7036	RAL 7036 platinum grey				
NI-L	Nickel lacquered				









3 mm offset installation

4.5

#### Inline adapter plate – long version



Order information					
Colour		Material	Part no.		
SW   TS   R7036		Nylon	956A1201		
NI-L			950A1201		
SW	Silk white				
TS	Terra black				
R7036	RAL 7036 platinum grey				
NI-L	Nickel lacquered				

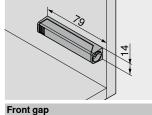
## - Fixing with chipboard screws Ø 3.5 or Ø 4 mm

- Fixing with chipboard

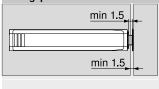
system screws

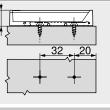
separately

- Alternative assembly with system screws
- TIP-ON must be ordered separately



Planning





## Catch plate Ø FA FA Front overlay

3 mm offset installation

### Cruciform adapter plate - long version

